Project:		
Type:		



Collection of outdoor projectors available in five sizes, ideal for urban architecture and residential environments. Featuring a compact, streamlined design to simplify installation and maintenance while ensuring minimal visual impact.

#### PHOTOMETRIC SUMMARY

Optic	Lumens (Im)	Efficacy (Im/W)	Max Candela (cd)
SP - 11°	1440	72	16 170
FL - 36°	1710	87	4 205
WF - 48°	1840	94	3 180

For 3000K, 80CRI. Consult page 6 for full photometric data.

#### **FINISH OPTIONS**







Consult factory for custom finishes

#### **OPTIC OPTIONS**







# Flood

## **FEATURES**

- Vertical or horizontal surface mounting page 2
- 0-10V (120-277V) down to 10% Triac and ELV (120V) down to 15%
- Additional sizing available with integral driver: 3 ( 31/4"), 5 ( 51/4") & 7 ( 75/8")
- Additional sizing available with remote driver: 2 ( 2") & 2 with Snoot ( 2")

EXAMPLE: IIPRO-MC-P-830-WF-UNV-01-D10

- · Consult factory for further customization
- Full specification available page 4













#### **ORDERING INFO**

To be ordered separately.

**ACCESSORIES** 

PRODUCT CODE

1 Additional fees may apply for custom finish. Contact factory for details.

CONNECTION ACCESSORY CODE EXAMPLE: 9029-9030-KIT CONNECTION ACCESSORIES More information available on page 2. 9023-9024-KIT 9029-9030-KIT Female and male Female and male connector for leading connector for 0-10V and trailing edge (LTE) (D10) dimming. and no dimming OPTIC ACCESSORY CODE EXAMPLE: IBZ63-01 +IBZ67 +IBZ65 + IBZ73(4)


OPTIC ACCESSORIES Available optic accessories are available on page 3.

# Projector - Integral

Project:		
Гуре:		

## **MULTI SUPPORT, VERTICAL & GROUND INSTALLATION**

To be ordered separately. For installation, consult instruction sheet.



#### **CONNECTION ACCESSORIES**

To be ordered separately.

WATERPROOF IP68 FIELD	CONNECTOR
No finish option available.	
9023-9024-KIT Female and male connector for leading and trailing edge (LTE) and no dimming. (0.19"- 0.37" (5-9.5mm) cable, 3poles 16-24 AWG conductors)	9029-9030-KIT Female and male connector for 0-10V (D10) dimming. (0.19"- 0.37" (5-9.5mm) cable, 5poles 16-24 AWG conductors)

Project:			
Type:			

## **OPTICAL ACCESSORIES**

To be ordered separately.

OPTICAL ACCESSORY CODE

EXAMPLE: IBZ63-01 +IBZ67 +IBZ65 + IBZ73(4)

#### **OPTICAL ACCESSORIES**

## REQUIRED SUPPORT FRAME



IBZ63-01 Support Frame

Color White



IBZ63-02 Support Frame

Color Black



IBZ63-15 Support Frame

Color Gray



IBZ63-F5 Support Frame

Color Rust Brown

## UNDER SUPPORT FRAME OPTICAL ACCESSORIES (2 MAX)



IBZ67

Refractor for Elliptical Distribution



IBZ65 Diffuser Glass



IBZ66

Prismatic Diffuser Glass



IK09 Protective Grid

Color Stainless Steel

# OVER SUPPORT FRAME OPTICAL ACCESSORIES (1 MAX)



IBZ72-01 Cylindrical Screen

Color White / Black A: 4 3/4" (121mm) B: 5 1/8" (130mm)



IBZ72-15

Cylindrical Screen

Color Gray / Black A: 4 3/4" (121mm) B: 5 1/8" (130mm)



IBZ73 Directional Flap

Color Black A: 3 3/4" (95mm) B: 5 3/8" (137mm)

(max. 4 Flaps)

IBZ74<sup>1</sup> Visor

**Color** Black A: 3 ½" (90mm) B: 5 ½" (130mm)



IBZ72-02 Cylindrical Screen

Color Black / Black

A: 4 3/4" (121mm) B: 5 1/8" (130mm)

1 The visor doesn't require the support frame.



DM-R0 | Last Update: April 10, 2025

# IPRO 6 Projector - Integral

Project:		
Гуре:		

#### **SPECIFICATIONS**

#### **LUMEN MAINTENANCE**

80% of initial lumens at 100 000 hours (L80 B10) T77°F (25°C) 80% of initial lumens at  $89\,000$  hours (L80 B10) T104°F (40°C)

#### ΜΔΤΕΡΙΔΙ

Optical boby and frame: Die-cast aluminum Reflector: Formed aluminum Lens: PMMA and thermoplastic.

Protective Screen: 1/8" (4mm) tempered sodium-calcium glass.

#### MOUNTING

Wall mounting system. Supplied with 3ft (1m) of power cable.

#### **ADJUSTMENT**

Adjustable 95°/5° from horizontal line.

#### **ELECTRICAL**

Integral high efficiency LED driver rated at 50 000 hours, 120-277V.

#### DIMMING

0-10V (120-277V) down to 10%. TRIAC and ELV (120V) down to 15%.

#### **FINISH**

Black (RAL9005), Gray (RAL9007), Rust Brown (RAL8017), and White (RAL9016) painted with a high level of weather and UV resistance. The semi-gloss finish coating is electrostatically applied durable acrylic enamel baked at high temperatures for superior color retentive finish. We provide RAL numbers that are similar, but we cannot guarantee an exact color match. For a more accurate color and gloss match, please contact customer service for a sample chip.

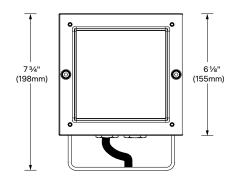
#### **OPERATING TEMPERATURE**

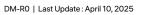
-20°C to 35°C (-4°F to 95°F)

#### WEIGHT

8.6lb (3.9kg)

#### **DIMENSIONS**





Project:		
Type:		

## **PROFESSIONAL ACCESSORIES**



#### **FAMILY OVERVIEW**

Low voltage version with remote LED driver



CM - IPRO 2 2" (51mm)



Light Spot Blade



Flood

Very Wide Flood

#### Line voltage version with integral LED driver



CO - IPRO 2 + SNOOT 2" (51mm)













Elliptical Elliptical

Horizont. Vertical













SC - IPRO 5 51/4" (132mm)



Wide Flood



MC-IPRO6 61/8" (155mm)







LC-IPRO7 75/8" (192mm)





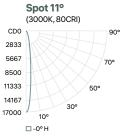


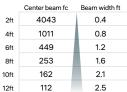


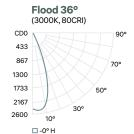
Project:		
Type:		

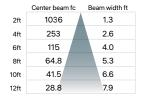
## **PHOTOMETRIC DATA**

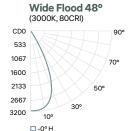
CCT (K)	CRI	POWER (W)	OPTIC	LUMENS (Im)	EFFICACY (Im/W)	MAX CANDELA (cd)	MODELS
		20	Spot 11°	1 440	72	16 170	IIPRO-MC-P-830-SP
3000	80	10.5	Flood 36°	1 710	87	4 205	IIPRO-MC-P-830-FL
		19.5	Wide Flood 48°	1840	94	3 180	IIPRO-MC-P-830-WF

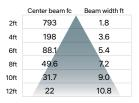












CCT options	3000K	4000K
CRI options	80CRI	80CRI
Multiplier	1	1.02