Design iGuzzini iGuzzini

Last information update: May 2025

Product configuration: RS58

RS58: 596X596 - Neutral White - UGR<19 MPO screen - DALI



Product code

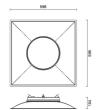
RS58: 596X596 - Neutral White - UGR<19 MPO screen - DALI

Technical description

596x596 mm luminaire for pendant installation or surface-mounted on a modular grille - LED lamp with high colour rendering index; 4000K neutral white colour tone emission. NFPP (Natural Fiber Polypropylene) unit produced with Bio-Based material (material of biological origin whose key advantage is it comes from renewable sources). Product with high efficiency LED complete with MPO screen for UGR<19 L<3000 cd/mg α > 65° emission, for use in environments with video monitors in compliance with EN 12464-1. The DALI driver is free to be placed inside the the installation compartment as shown on the instruction sheet. Option of recessed installation in plasterboard ceilings using a frame to be ordered as an accessory. The product can be pendant-mounted using accessories to be ordered separately.

Installation

Surface-mounted on 600x600 mm modular panels. Recessed in plasterboard false ceilings using a frame accessory to be ordered separately. Pendant-mounted using accessories to be ordered separately.



Colour

Écru (S0)

Weight (Kg)

Mounting

ceiling recessed|ceiling pendant

Wiring

Product complete with DALI components. The electrical cables used are made of a "halogen free" material. (This means that the cables do not contain any halogen materials that in the event of a fire do not emit toxic or corrosive gases and only a small quantity of opaque fumes).

Notes

See graph for acoustic calculation in Documentation Other colours and customised features are available on request. TPb rated







On the visible part of the product once installed













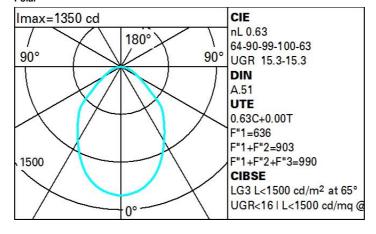
Complies with EN60598-1 and pertinent regulations



Technica	al data

Im system:	2363	Colour temperature [K]:	4000	
W system:	23.5	MacAdam Step:	3	
Im source:	3750	Life Time LED 1:	> 50,000h - L90 - B10 (Ta 25°C)	
W source:	21	Voltage [Vin]:	230	
Luminous efficiency (lm/W,	100.5	Lamp code:	LED	
real value):		Number of lamps for optical	l 1	
Im in emergency mode:	-	assembly:		
Total light flux at or above 0	0	ZVEI Code:	LED	
an angle of 90° [Lm]:		Number of optical	1	
Light Output Ratio (L.O.R.)	63	assemblies:		
[%]:		Control:	DALI-2	
CRI (minimum):	90			

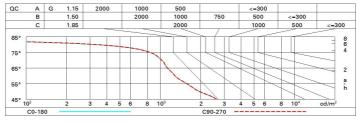
Polar



Utilisation factors

R	77	75	73	71	55	53	33	00	DRR
K0.8	46	41	37	34	40	36	36	32	51
1.0	50	45	41	39	44	41	41	37	59
1.5	56	52	49	46	51	48	48	44	70
2.0	59	56	54	51	55	53	52	49	78
2.5	61	59	56	55	57	56	55	52	83
3.0	62	60	59	57	59	58	57	54	86
4.0	64	62	61	60	61	60	59	56	89
5.0	65	63	62	61	62	61	60	58	92

Luminance curve limit



UGR diagram

Rifled						to the state of					
	et.:										
ceil/cav walls work pl. Room dim		0.70	0.70	0.50	0.50	0.30	0.70	0.70	0.50	0.50	0.30
		0.50 0.20	0.30	0.50 0.20	0.30	0.30	0.50 0.20	0.30	0.50	0.30	0.30
								0.20	0.20	0.20	0.20
		viewed						viewed			
х у			e	endwise							
2H	2H	13.6	14.6	13.9	14.9	15.1	13.6	14.6	13.9	14.9	15.
	ЗН	14.4	15.3	14.7	15.6	15.8	13.9	14.8	14.2	15.0	15.3
	4H	14.6	15.5	15.0	15.8	16.1	13.9	14.8	14.3	15.1	15.
	бН	14.7	15.5	15.1	15.8	16.1	13.9	14.7	14.3	15.0	15.4
	HS	14.7	15.4	15.0	15.7	16.1	13.9	14.6	14.3	15.0	15.3
	12H	14.6	15.3	15.0	15.7	16.0	13.9	14.6	14.3	14.9	15.3
4H	2H	13.9	14.8	14.3	15.1	15.4	14.6	15.5	15.0	15.8	16.
	ЗН	14.9	15.6	15.2	15.9	16.3	15.0	15.8	15.4	16.1	16.5
	4H	15.2	15.8	15.6	16.2	16.6	15.2	15.8	15.6	16.2	16.6
	бН	15.3	15.9	15.8	16.3	16.7	15.3	15.8	15.7	16.2	16.7
	HS	15.3	15.8	15.7	16.2	16.6	15.3	15.8	15.7	16.2	16.7
	12H	15.2	15.7	15.7	16.1	16.6	15.3	15.7	15.7	16.1	16.6
нв	4H	15.3	15.8	15.7	16.2	16.7	15.3	15.8	15.7	16.2	16.6
	6H	15.4	15.8	15.9	16.3	16.8	15.4	15.8	15.9	16.2	16.
	HS	15.4	15.7	15.9	16.2	16.7	15.4	15.7	15.9	16.2	16.7
	12H	15.3	15.6	15.8	16.1	16.7	15.4	15.7	15.9	16.1	16.7
12H	4H	15.3	15.7	15.7	16.1	16.6	15.2	15.7	15.7	16.1	16.0
	6H	15.4	15.7	15.9	16.2	16.7	15.3	15.7	15.8	16.2	16.
	HS	15.4	15.7	15.9	16.1	16.7	15.3	15.6	15.8	16.1	16.7
Varia	tions wi	th the ob	server p	noitieo	at spacin	ıg:					
S =	1.0H		0	.6 / -0	6	0.6 / -0.6					
	1.5H	1.0 / -1.4					1.0 / -1.4				